Product data sheet

Connectors for medical applications

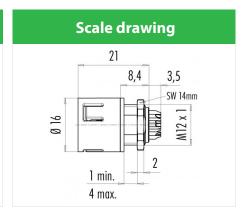


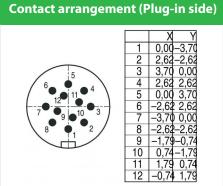
Product description Snap-In IP67 (miniature) male panel mount connector, Contacts: 12, 6.0 - 8.0 mm, not shielded, solder, IP67, VDE

Snap-In IP67 (miniature) series 720

Order number 99 9135 60 12

Illustration





You can find the component part drawing and assembly instructions on the next page.

Technical data

General values

Connector design Connector locking system Termination Wire gauge (mm) Wire gauge (AWG) Cable outlet Upper limit temperature Lower limit temperature Customs tariff number

Packaging Unit

Cable data

Approval 1

male panel mount connector

snap solder max. 0.25 mm² max. 24 6.0 - 8.0 mm 85 °C – 40 °C 85369010 100,000

VDE

Electrical values

Rated current (40 °C) 2 A Rated voltage 60 V Rated impulse voltage 800 V Pollution degree Overvoltage category Ш Insulating material group $\geq 10^{10} \, \Omega$ Insulation resistance not shielded EMC compliance Degree of protection Mechanical operation > 500 Mating cycles

Material

CuSn (bronze) Contact material Contact plating Au (gold) Contact body material PA (UL94 HB) Housing material

Product data sheet

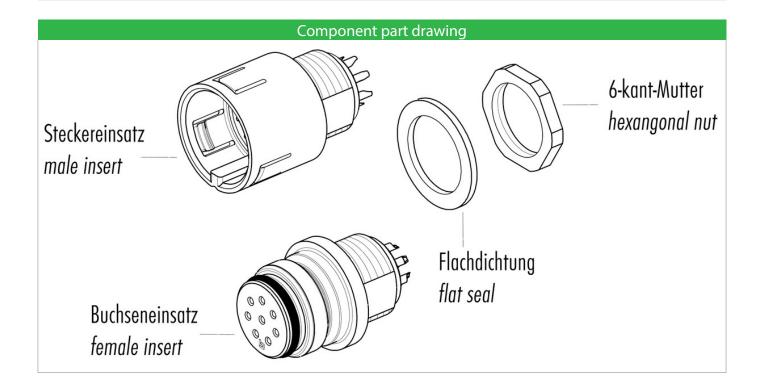
Connectors for medical applications

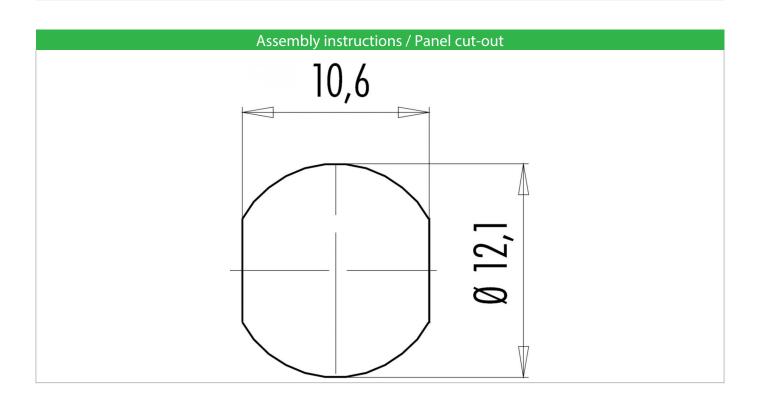


Product description Snap-In IP67 (miniature) male panel mount connector, Contacts: 12, 6.0 - 8.0 mm, not shielded, solder, IP67, VDE

Area Snap-In IP67 (miniature) series 720

Order number 99 9135 60 12







Product data sheet

Connectors for medical applications



Product description Snap-In IP67 (miniature) male panel mount connector, Contacts: 12, 6.0 - 8.0 mm, not shielded, solder, IP67, VDE

Area Snap-In IP67 (miniature) series 720

Order number 99 9135 60 12

Security notices

The connectors are designed for use in plant, control system and electrical equipment. The end user is responsible for checking whether the connectors are suitable for use in other applications.

Connectors with degree of protection IP 67 and IP 68 are not suitable for use under water. When used outdoors, the connectors must be separately protected against corrosion. For further information about IP degrees of protection refer to 'Technical support' in the Download Centre.

